

Let us tell you a story, One about the..

The Rocket \$
the Rabbithole!

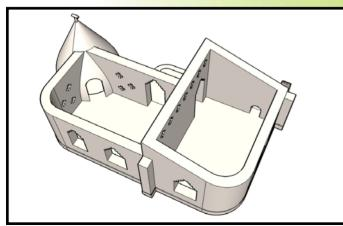



We wanted two new classrooms in our school. So we slogged day and night to come up with what could be a nice classroom..



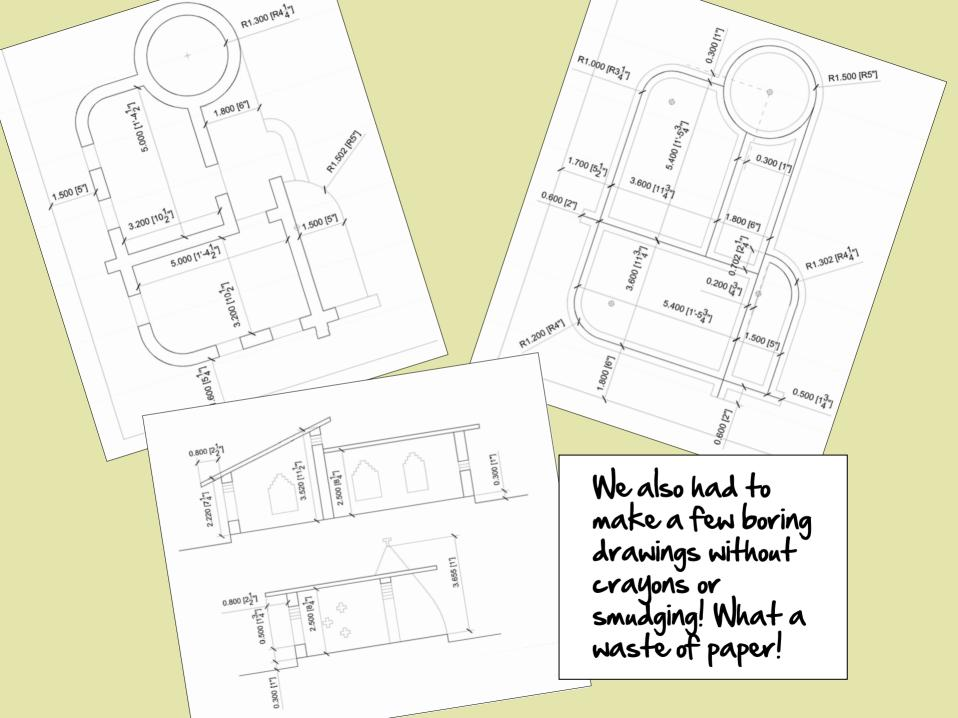








We mixed all of it to make something that looked like this!













This is the mud we decided to use for construction. We got it from a few kilometers away from the school. By carrying out several tests, we found out that the clay content is around 35% and the sand was well graded. Good for us!

We also made a few sample bags to find the best earthbag mix..





Moisten the mud, Fill the bag..



Place the bag with the month folded

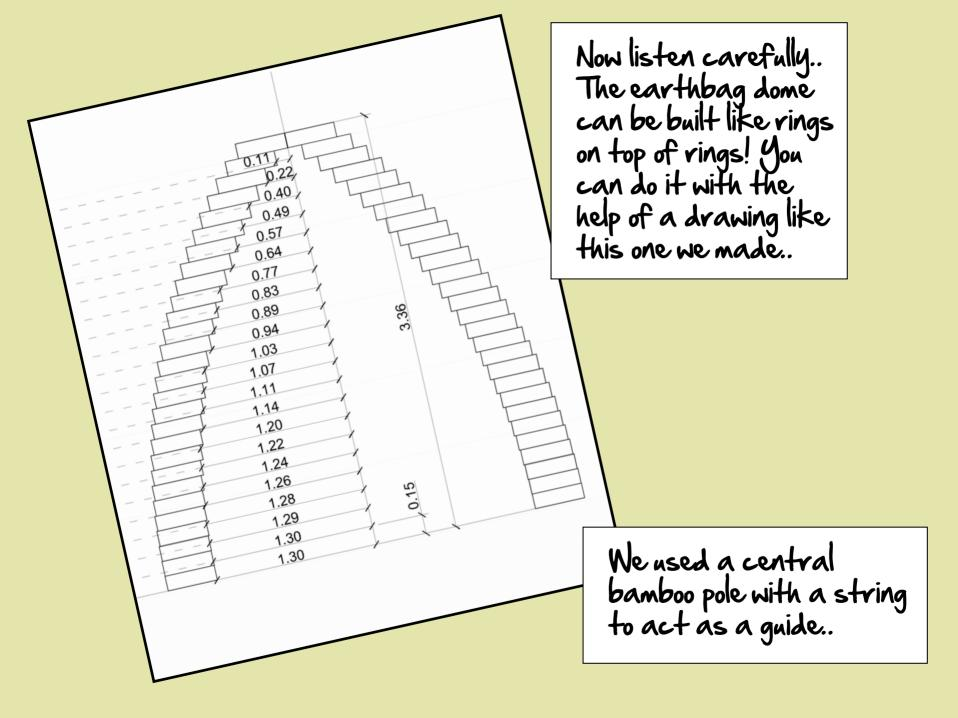


TAMP!

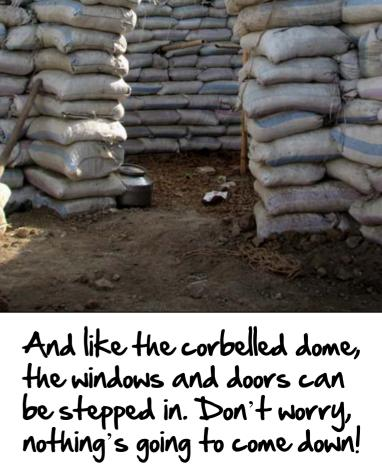
Let's do it again!!





















We also used different plaster mixes for the inside walls. We tried cooked flour, cottage cheese, whey and even (giggle) peepee!!








And now a quick recap..







And that's about it!

At any rate, I need to excuse myself.. Rabbits need to pee too!

For all the videos, visit: http://www.youtube.com/antiismistix

